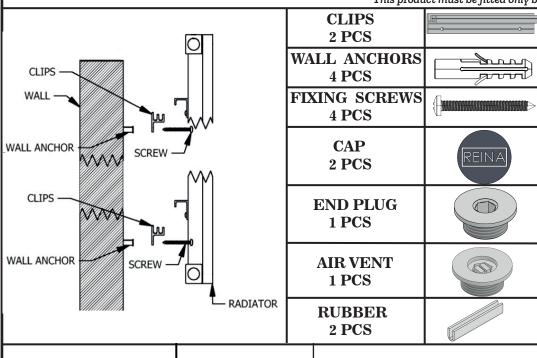
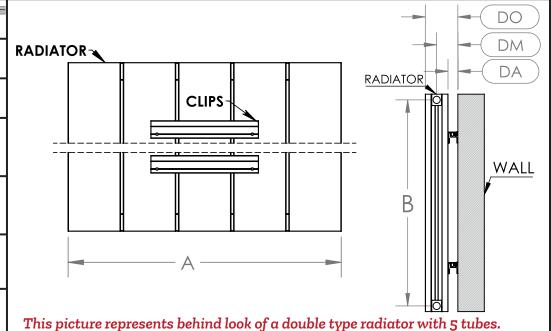
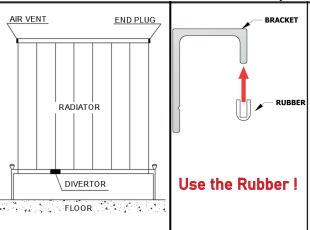
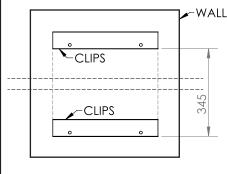
CASINA (for 5 and 7 tubes) INSTALLATION GUIDE

This product must be fitted only by a fully qualified installer.









The installation guide for wall clips

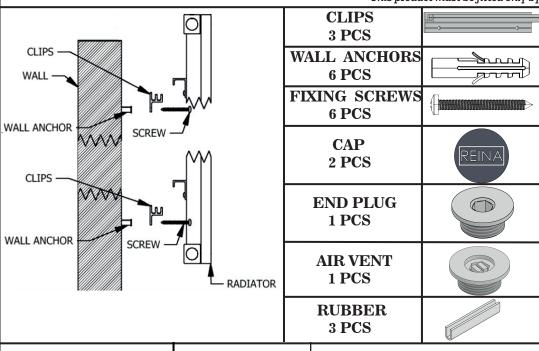
NAMES		Α	В	TUBE QTY	DA	DM	DO
CASINA (SINGLE)	600	470	545	5	22	35	65
CASINA (SINGLE)	600	660	545	7	22	35	65
CASINA (DOUBLE)	600	470	545	5	26	56	86
CASINA (DOUBLE)	600	660	545	7	26	56	86

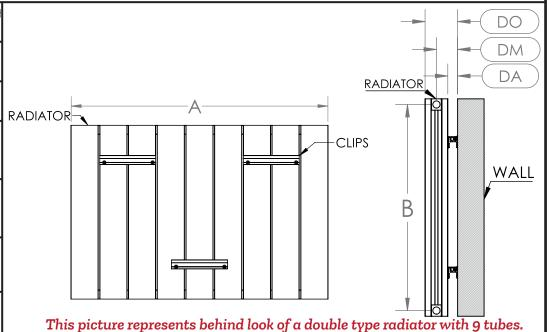
GENERAL RECOMMENDATION

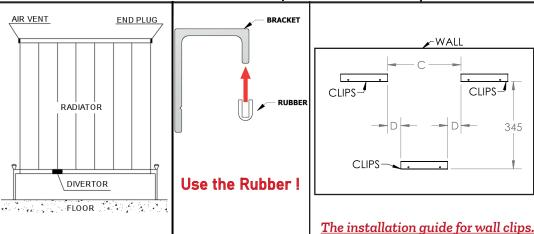
- Before fitting the radiator it is necessary to wash out the heating system to remove any existing mud, scale, work residues, traces of flux, oil, etc.
- When the system water pH is outside the 8,5-5,5 range and/or when the dissolved is above 0,1mg/liter, it is always needed to protect the heating system components (the radiator is one of these) with a proper chemical treatment compatible with all parts in contact with water (silicon rubber too).
- In order to fit the radiator to the wall, it is necessary to choose the proper fixings for the wall material.
- If the system water exceeds °50C, please install a warning mark near the radiator to avoid any accidental scalding.
- Clean the radiator surface only with a soft cloth to avoid scratching the finish and do not use chemical againts during cleaning operations. It is prohibited to climb onthe radiator.
- Maximum working temperature °95C, maximum working pressure 4 bar.

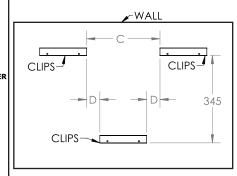
CASINA (for 9,11, 13,15 tubes) INSTALLATION GUIDE

This product must be fitted only by a fully qualified installer.









	G. 101117 (G111-G11)	000		0.0						
ı	CASINA (SINGLE)	600	1230	545	670	240	13	22	35	
ı	CASINA (SINGLE)	600	1420	545	860	335	15	22	35	
ı	CASINA (DOUBLE)	600	850	545	290	50	9	26	56	
ı	CASINA (DOUBLE)	600	1040	545	480	150	11	26	56	
ı	CASINA (DOUBLE)	600	1230	545	670	240	13	26	56	
ı	CASINA (DOUBLE)	600	1420	545	860	335	15	26	56	

290

50

150

545

TUBE QTY

DM

35

22

DO

65

GENERAL RECOMMENDATION

- Before fitting the radiator it is necessary to wash out the heating system to remove any existing mud, scale, work residues, traces of flux, oil, etc.
- When the system water pH is outside the 8,5-5,5 range and/or when the dissolved is above 0,1mg/liter, it is always needed to protect the heating system components (the radiator is one of these) with a proper chemical treatment compatible with all parts in contact with water (silicon rubber too).

NAMES

CASINA (SINGLE)

CASINA (SINGLE)

600

850

1040

- In order to fit the radiator to the wall, it is necessary to choose the proper fixings for the wall material.
- If the system water exceeds °50C, please install a warning mark near the radiator to avoid any accidental scalding.
- Clean the radiator surface only with a soft cloth to avoid scratching the finish and do not use chemical againts during cleaning operations. It is prohibited to climb onthe radiator.
- Maximum working temperature °95C, maximum working pressure 4 bar.